

MIRAL Experiences

SUPPLIER USER MANUAL

Supplier Portal - Supplier Self Registration

TABLE OF CONTENTS


- **1**. ABOUT MIRAL EXPERIENCES
- 2. APPLICATION OVERVIEW
- 3. ILLUSTRATION: SUPPLIER REGISTRATION
- 4. ILLUSTRATION: SUPPLIER MAILS AND NOTIFICATIONS
- 5. ILLUSTRATION: SAVE FOR LATER
- 6. ILLUSTRATION: REQUEST FOR INFORMATION





01. ABOUT MIRAL EXPERIENCES





Miral Experiences LLC was established in 2008 to deliver unique, world-class entertainment experiences in the United Arab Emirates' capital, Abu Dhabi. Today, the company operates four award-winning theme parks – Ferrari World Yas Island, Abu Dhabi, the world's first Ferraribranded theme park, Yas Waterworld Yas Island, Abu Dhabi, the UAE's unique Emirati waterpark, Warner Bros. World[™] Abu Dhabi, the world's first-ever Warner Bros. branded indoor theme park and SeaWorld[®] Yas Island, Abu Dhabi, the region's first Marine Life Theme Park.

It also operates neighboring attractions including CLYMB[™] Abu Dhabi, the UAE's ultimate adventure hub featuring the world's biggest indoor skydiving flight chamber and the world's tallest indoor climbing wall, and Qasr Al Watan, an enriching Palace experience that invites the world to share the UAE's culture, knowledge and inspiring journey.

The company and the parks have collectively been recognized across multiple prestigious industry awards, garnering over 200 accolades over the years, including most recently TripAdvisor's Best of the Best Awards, International Travel Awards, MENALAC and MENA Stevie Awards.

Miral Experiences is a wholly owned subsidiary of Abu Dhabi-based Miral LLC.

O2. APPLICATION OVERVIEW



In a bid to streamline our sourcing and supplier management activities as well as enhance collaboration between Miral Experiences and its supply chain, Miral has embarked on a journey to create an online environment where visibility and efficiency are at the forefront of procurement operations.

Using the power of Oracle Fusion, the Miral Supplier Portal gives you access to a secure, integrated work area that provides full visibility to transactions and offers closed loop collaboration with Miral Experiences and its associated entities.

With the now-online supplier portal and sourcing functionalities, you will be able to update your company profile details, offerings, licenses, and certifications. You will also receive sourcing event invitations such as Requests For Quotations (RFQs) and Requests for Proposals (RFPs) and you will be able to place bids as well as track event progress.

In this manual, we will be covering the process and steps to be followed for new supplier registration

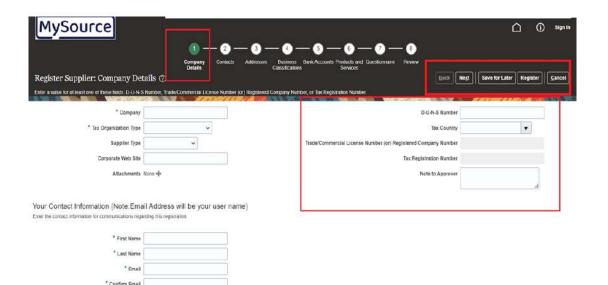
Please click on below Supplier Registration Link for Miral Experiences: https://www.ferrariworldabudhabi.com/en/supplier-registration



03.Illustration: New Supplier Registration

Upon clicking the registration link, you will be directed to below page to initiate the registration process:

- Next & Back: to navigate to between sections
- **Save for later:** save your progress and finish it later (contact's email will receive email from the portal with a link to return to the registration window)
- Register: to submit request.



Section 1. Company Details

- Enter your company details as well as the name and e-mail address of the person submitting the registration
- Enter the Trade/Commercial License Number or Registered Company Number or Tax Registration Number.

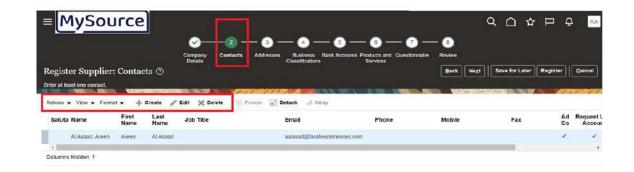
Alternatively, you can enter the D-U-N-S number

Note: For the Contact Information Name, Use an official e-mail ID. This will be the username for login to the Miral Supplier Portal Click on **'Next'** button, the system will navigate to the **Contacts** section

Section 2. Contact

contact details are defaulted based on the contact details entered in the previous section

- Edit allows you to modify your contact details
- **Create** allows you to add additional contacts





Click on 'Edit' icon to review and edit contact information

Below Edit Contact page will open

- Update mandatory fields; the Phone/Mobile/Fax Number
- Select 'Administrative Contact' if this contact would be responding to Miral Experiences LLC for certain Official Communications (e.g. Pre-Qualification).

	Dobils	-Classifications	Sc	Alles				
it Contact: Aree	n Al Asaad							
2.400 extended	2000	ſ		(I.S.		- iu	10	_
Salutation	*		* Phone	*				
" First Name	Arean		[–] Mobile					
Middle Name			Fax			1		
^ Last Name	ALAsaad		* Email	aalasad@mira	ນໍລຸດ		1	
Job Title			1.		200470		1	_
	 Administrative contact 							
User Accour	nt							
	Request u	sec account						
	(contraction of the second se							
oles								
CONSC IN								
Actions - View	▼ Format ▼ 🗙 🖪	Freuze [m ²] Dotach + Wrap						
Actions • view	♥ Pormat ♥ J4, http://dx	The second and the second						
Role		Description						
Global Supplier	Customer Service Represen	Manages inbound purchase orders and o	communicates ship	ment activities	for the supp	lier company	Primary tasks incl	lude 📝 💈
	Sales Representative	Manages agreements and deliverables for						
	arvice Administrator	Manages the profile information for the s						C.C.C.
Subbuet Set Se	invite Addumination	menages me prome intormation for the st	upping company i	-imary tasks in	ciude updat	and amplated b	rome mormation ar	
							0	K Can
							O	K Can

Click 'Ok' button

You can add more contacts in a similar manner

Click 'Next' button, to move to Addresses section

Section 3: Addresses

The **Address** section will allow you to enter your company address details and the business functions performed at that address (Ordering, RFQ,...etc.)

= MySour	ce		1	_							Q ∩ ☆	Þ	ô [AА
		Company	Contacts				- 6		- 8 Review					
Register Supplier: Ad	dresses	Details			Classifications		Services		Back	Ne <u>x</u> t	Save for Later	Register	Cance	el
Enter at least one address.				1 Martin		N.N. WON	-							11
Actions View Format Address Name	+ Create	/ Edit 💥 De	lute 🧮 P	renze 🗐 D	etach 🚽 Wr	ар	Phone	A	ddress Purj	ose		Edit	Delete	(4)
1)	, Ť
Columns Hidden 3														

By clicking the '+ Create' button, the Create Address page will open

- Update the company's address Phone/Mobile/Fax Number
- Address purpose' options(Ordering, Remit to, RFQ) Select the function will be performed by this site

Note: Address purpose is mandatory to choose. You can choose one or all

Ordering	Address from where Suppliers would be fulfilling the Purchase Agreement/Order
Remit To	Address where Suppliers would receive Payment
RFQ or Bidding	Address from where Suppliers would be Negotiating/Bidding



* Address Name * Country	United Arab Emirales		^ Addre		Ordening Remit to RFC or Biddlin	13	
* Address Line 1 or P.O. Box				Phone 9	71 💌		
Address Line 2				Fax	71. •		
Emirato		1		Email			1
City							
Source LDC Value							
Address Contacts	ated with this address.	in] Detech al Wrep	Job Title E	mail	Administr		unt Mobile

• Associate contact to address: Click on ' E 'select and Add', to search and select contact from the one entered at step 2 to be associated with the address

Select contact name, and then click on 'Ok' button

You can choose one / multiple contacts to be associated with each site.

ADDress Name	Abu Dhiel			· American Pr			
* Deserver	United Prints Ba	Select and Add: Contacts				×	
* Address Line 1 or P.O.		# Search					110
Address Line 2		Name		Job Title		ŵ.	
Entrate					Beacch	Reset	
City			5			-	
Bisserve LOC Mahas		Name	Job Title	Email	Phone		
Address Contacts		Asaad, Areen		aalasad@farah			
sect the contacts that are as on	And with the other	Assaid, Areen		areen.alabaad			
Actions w. View w. Porenal v		Columns Hidden 1					
Name				E.	pply OK	Cancel	Administrat/ Contact
				1200			Contraction of the

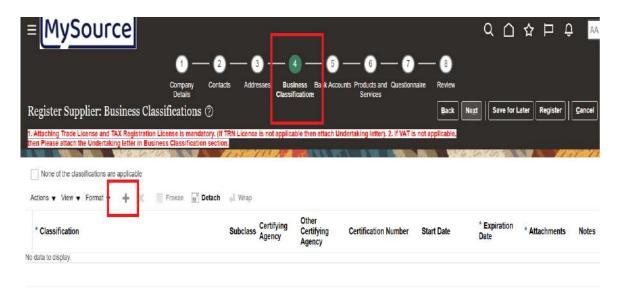
You can follow the same process to create additional addresses

Click 'Next' button, to move to Business Classification section

Section 4: Business Classification

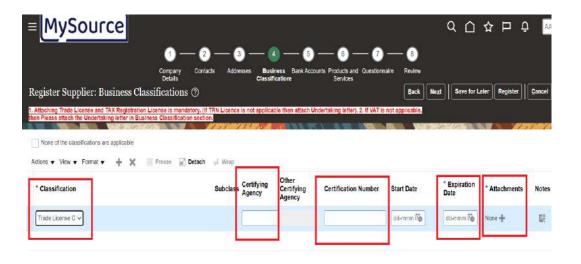
As a supplier you are required to provide your registration certificate e.g. Trade/ Commercial License, Certificate of Incorporation...etc. and a tax registration certificate e.g. VAT Certificate, W9 ...etc.

This section allows you to enter all the required company's registration certificates.





 Click on '+' Icon to add a line which will contain a predefined dropdown of available Classifications, a dropdown of the Certifying Agencies, and fields where you can update the Certification Number and dates.



 Upload required attachments at the end of each line by clicking the '+' icon, and then pressing the 'Choose File' button in the attachments window

		0-	-0-0-4-	6-6-	0-0				
		Company Details	Contacts Addresses Business B Classification	ank Accounts Products and Que Services	estionnaire Review				
jister Supplier	: Business	Classification	s ()		Back Negt	Save for Later R	egister	Cancel	
aching Trade Licen Please altach the U	Attachments					×	178		
None of the classific	Actions 🔻 Vier	• + X							
ns v Vew v Fc	Туре	Category	* File Name or URL	Title	Description	Attached By			
Classification	File v	From Supplier	Choose File No file chosen			Areen Moham	hments	Notes	
	+ Rows Selected	1)			
								22	

Similarly, you can add details of other licenses that you have (e.g. Industrial License)

Click 'Next' button, to proceed to Bank Accounts section



Section 5: Bank Accounts

Bank accounts section allows you to add your bank accounts details.

Note: You will be asked to re-update this section after the registration and to attach a letter issued from the bank dated to no more than 12 months.

 Click "+ Create" button to open a new window where you can add bank details



- **Choose** your **country** name, **bank** name and **branch** from the drop-down list.
- Add Account Number and IBAN
- Choose account Currency from the list

MySource	Create Bank Account Enter account number or IBAN unless account r	the language of the second			
	* Country		IBAN		
Register Supplier: Bank Ad	Bank	w	Currency	1000	ve for Later Register Conce
	Branch				and the second second
Actions 👻 View 👻 Format 👻 🏥 C	Account Number				
Account Number	Additional Information				Bank
Columns Hidden 8	Account Name	A	gency Location Gode		
	Alternate Account Name		Account Type	~	
	Account Buffix		Description		
	Check Digits				
	Comments				
	Note to Approver				

Similarly, you can add details of other accounts that you have by clicking on "Create Another" button or click "ok" to save details.

Click 'Next' button, to proceed to Products and Services section

Section 6 : Products and Services

Products and services section allows you to add the products you provide.

• Click On **'Select and Add** To select the Products and/or Services that you provide from the list shown on the opened window.



MySource					۹ ۵	ጋ 🌣 🗖 🗘 🔽
	Company Details	Contacts Addresses	Business Bank Accour	B Products and Questionnaire Services	- B Review	
Register Supplier: Product Please Select Tier3 Categories. Otherwise	s and Services		California donta	BETVICES.	Back Nogt Save for	or Later Register Cancel
Actions View View Format View So	elect and Add 🗙 Rem	ove 🏢 Freeze 🛒	Detach el Wrap	Descrip	ntion	Remove
4						E E

- Click on the category arrows until you reach the 3rd category level. Some categories only offer 2 categories levels. Once the lowest level category is visible, select the checkbox parallel to it in order to select the category.
- Scroll to the bottom of the list where you can click 'Apply' and then 'OK' to incorporate your changes

	Category Name	Uwacription	
Register Supplier: Pr			Search Reset or Register Cancel
Planes Select Tays cotoperate	View • Format • III France III Detach III 111 11		
Action + Mew + Formet +	Select Category Name	Description	
Category Name	- Food vervices equipment.	Food services equipment	Remove _
	Vonding machines	Vending machines	
	📄 👒 🚞 General Services	canone services	
	Building maintenance service	Huilding mointenance service.	
	🔄 🥔 🚔 Hara Facilièties Managèment Services	Hand Facilities Management Services	
	Access Control, GCTV, UPS	Fland Facilities Management Services.	
	📄 🗼 🚞 Gao Payles and Roads	Hard Facilities Management Burvices	
	Elevator maintenance services	Hard Facilities Management Services	
	File Safety	Hard Facilities Management Services	
	Culumns Hidden 1	11-17-101-11-17-	
			Apply OK Cancel

 After selecting the category, click on the 'OK' button, and the system will take you back to Products and Services section, where the added category will be listed

	-			_							
	Company Details	Contacts	Addresses	Business Classifications	Bank Accounts P	Products and Luce Services	stormaire Revie				
								Back No		ter Regist	er Can
gister Supplier: Products and Services								Back	TEL BEAR IOL CT	Regia	
	i.							Dack N	AND ANYO NOT LA	ner Regist	
gister Supplier: Products and Services are Belect Tier3 Categories. Otherwise request will be rejected there = Many = Sound = = Solicit and Add = Pare	100		dach d V			-	10.00			rega	
	100		etach of V	laan.			D	scription			Remove

Click 'Next' button, to proceed to Questionnaire section

Section 7 : Questionnaire

As part of Miral **Supplier Registration** process, you must provide details for below list of questions and upload the relevant attachments where required

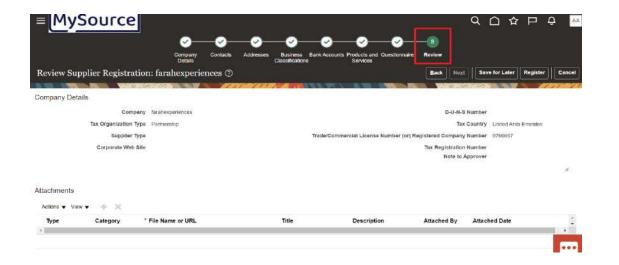


	Source	CONCERNING CONTROL ADDRESS MARK ACCOUNTS PROVING OF CHARKEMARK FOR CONCERNMENT ACCOUNTS PROVING OF CONCERNMENT ACCOUNTS PROVING ACCOUN
	with Norw	
-	Section	C 00511C/DB 0 0041 INTO/DB000 (Dectors 1 of 5) 7 1 C 2041 International International Association
0	1. Clampany Internation	Counts where the participant was instructed and the count of the count
0 0 0	2. Company Shuttone 5. Parata - Demptoment to DCMR100 darjon 4. Parata - Non-Descricular Agriculture	 2. Is transformed interface of a property of vortubatives? were complete, present complete, set
0 0	5 Print (February (POA) 6 Ownerstia and Print Sta	Beepones Attentionaries Note of: * 1. Work in the Exercision State of economication** (unitality):
0.0	7 Quality Health Safety Environment & 5 6 Inserved Coursests	Rappore Attachments Yulin
0	S, Faras References	Meaganine Alternities Note

Click 'Next' button, to proceed to Review section

Section 8 : Review

Review the details entered in all previous sections



Click on the 'Register' button, you will get below popup message.

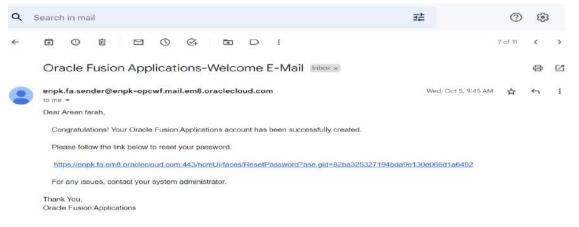
Click 'Ok' to complete your registration process

	a & P 💯 🔤
😺 Confirmation 🗙	
territeria elemente a la esta substituitad. You wit excesse an el nan ante your regularizado espany as elemente	

4.Illustration: Supplier Mails and Notifications

Upon approval of registration request, you will get following e-mails

1. Oracle Fusion Applications-Welcome email confirms the Contact User Account-Creation. And contains link to reset your password.





2. Supplier Registration Request-Approval email

۹	Search in mail					걒	?	٢	
÷	• • • • •	0 & D	D	1			8 of 11	<	>
	Supplier Registra	tion Request 168	6011	1 Was Approved	Inbox x			0	Ľ
	enpk.fa.sender@enpk-opcwf.mail.em8.oraclecloud.com Wed, Oct 5, 9:44 AM						☆	4	:
	to areen.alasaad, me 💌								
	Miral Enterpr	rise (Miral Exp	oerie	ences LLC)					
	Your Supplier Reg	gistration Request v	vas A	pproved					
	Request Number	1686011							
	Request Date	02 October 2022							
	Requested By	Areen							
	Company	areenfarah							

Note:

Once registration is approved by Miral Supplier Relationship Management Team, users would be able to perform profile updates, quotation submissions, and respond to qualifications

3. FYI: Supplier Contact User Account-Creation email

			6.0.1	5 Reply Al		
miral@miralae <enpk-dev2 fa="" oraclecloud.com="" sender@enpk-dev2-opcwf.mail.em8=""></enpk-dev2>			S Reply	*) Kepty All		
If there are problems with how this message is displaye	A stick house to size it is such because				AUR Gentrality	LY ID.A.
Details	A DERIGNAL TRACK THE VERY AN					
Assig	nee Demo Supplier	Supplier	Demo Supplier			
Assigned E	late 7/4/21 1-54 PM	Supplier Number	17367			
Expiration D	late 8/3/21 1:54 PM					
Task Num	ber 212301					
Recommended Actions						
You were granted access to the supplier application for Access the application	or Miral Enterprise. A separate email will be sent to you with the instruction to access the app	plication.				
User Account Details						
Assigned Roles						
Role De	scription					
re tro su	ies resentative na potential polier					

5. Illustration : Save for Later

If you wish to save your progress and finish it later, you may click on "save for later" button.

you will get following e-mail that contains a link to direct you again to your current submission to from where you stopped.

Note all entered data are saved except for the registration No./Tax registration No./ DUNES No. on the first section, thus make sure to fill in these fields again before clicking on "register" button.



	3 64 68 D 1		10 of 11	<	>
Supplier Registration	Request Was Saved Inbox ×			¢	Ľ
enpk.fa.sender@enpk-opcwf to me ~	.mail.em8.oraclecloud.com	Sun, Oct 2, 10:18 P	M 🕁	4	:
Miral Enterprise	e (Miral Experiences LLC)				
Your supplier registration request was saved.					
Request Number	1686011				
Request Date	02 October 2022				
Requested By	Areen				
Company	areenfarah				
Recommended Action					
Complete your supplier regist	ration request.				

6. Illustration: Request for Information

Upon checking your registration request by the SRM team, they might return your request for more information.

If your request is incomplete /needs more information / data

needs update and modification, you will get following e-mail that contains:

- **Reason:** provide you with the required updates.
- Link : direct you again to the current submission for updates and completion.


Miral Enterprise (Mira	Experiences		
		mation. Resubmit your registration request using the link provided.	
	Reason	Please drill down into your Product and Services by clicking on the small arrow next to the main category to reflect your Trade/Commercial License. The Fanh Experiences NDA must be agreed, signed and uploaded to be considered as a suppler. Bank guarantee or other form of security will be required should we pay you an advance payment in excess of AED2006. Signatory on NDA does not appear to have signing authority. Please provide evidence of authority (Power of Attorney) or have the NDA(s) resigned. Bease make sure to complete the conflict-of-interest section on the last page of the NDA.	
	INCOMENT INCOMENT	email address if available mail address if available	
		02 October 2022	
	Requested By	Arcen	
	Constant		







THANK YOU!



Contact details

If you have any questions.please reach out to the contact below.

Supplier Relationship Management

E <u>srm-mx@miral.ae</u>